


# HERU 200 T EC



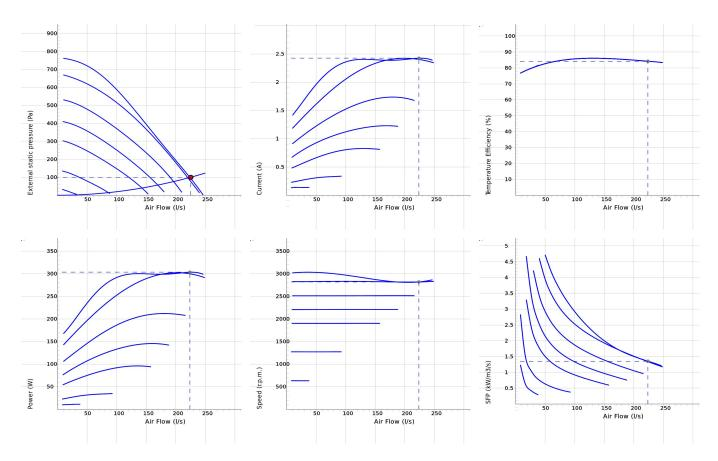


- Floor model with top connection.
- Designed for supply and exhaust air ventilation with energy recovery.
- Suitable for installation in apartments, small houses, offices and other premises where there are stringent requirements on the indoor environment.
- High temperature efficiency, low energy consumption (SFP), low sound level, high operating reliability and provides clean indoor air.
- Unique design minimizes all thermal bridges.
- Easy to handle with wireless IQ CONTROL with 4,3" touch display for operation and monitoring.
- Integrated Modbus communication. No accessories needed.
- App controlled via cloud service.
- Easy installation wizard.
- Scheduled operation.
- Supports use of presence sensors.
- Airflow is generated by two silent radial fans with EC motors and impellers with backward curved blades.
- The fans are connected using quick connectors and are very easy to remove for cleaning.
- A regenerative, non hygroscopic, aluminum rotating heat exchanger located in the center of the unit. The heat exchanger can easily be removed for cleaning.
- Delivered with bag filter ISO ePM1 50% as standard, for both exhaust and supply air. The filters are very easy to change.
- Integrated controls for heating/cooling. Increases thermal comfort by heat recovery or night cooling.
- Integrated electric heater.
- The interior of the unit is constructed of galvanized steel sheet. The exterior is made of powder coated galvanized steel sheet and Aluzinc, and meets C4 requirements.
- 50 mm insulation in sides, top, bottom and door.
- 30 mm insulation in the back of the unit.
- For placement in warm areas, such as laundry, storage or utility rooms.
- Available in either right-hand or left-hand design.
- HERU 200T and HERU 300T comes with cable for fixed installation.
- Integrated silencer on the supply air and extract air side.

NOTE! The warranty of HERU is only valid if accessories/equipment (e.g. filters) from H. Östberg AB are used.




DIAGRAMS

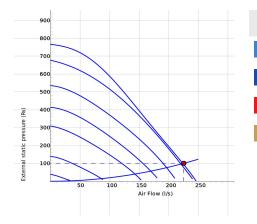


# Work Point

Air Flow 224	's) External static pressure (Pa) 99	Power (W) 300	Speed (r.p.m.) 2884	Current (A) 2.42	Efficiency (%) 84.2	SFP (kW/m3/s) 1.35	Voltage (V) 10
-----------------	--	------------------	------------------------	---------------------	------------------------	-----------------------	-------------------




# SOUND DATA



	Tot	63	125	250	500	1k	2k	4k	8k
Supply Lw dB(A)	70	59	53	68	57	54	58	53	47
Extract Lw dB(A)	57	46	43	55	43	47	48	42	28
Surrounding Lw dB(A)	46	42	36	41	35	30	30	30	29
Surrounding Lp dB (A) 3m	39								

# Work Point

Air Flow (l/s) 224	External static pressure (Pa) 99	Power (W) 300	Speed (r.p.m.) 2884	Current (A) 2.42	Efficiency (%) 84.2	SFP (kW/m3/s) 1.35	Voltage (V) 10
-----------------------	--	------------------	------------------------	---------------------	------------------------	-----------------------	-------------------



# **TECHNICAL DATA**

	HERU 200 T EC -y1 RE 8010785		HERU 200 T EC -y1 LE 8010786		
Parameter	Value	Unit	Value	Unit	
Voltage	230	V	230	V	
Phase	1-2	~	1-2	~	
Frequency	50	Hz	50	Hz	
Power	2620	W	2620	W	
Power, fans	303	W	303	W	
Power, heater	2300	W	2300	W	
Current	12.6	А	12.6	А	
Current, fans	2.5	А	2.5	А	
Current, heater	10.0	А	10.0	А	
Speed	2820	r.p.m.	2820	r.p.m.	
Sound pressure level at 3 m	40	dB(A)	40	dB(A)	
Weight	136	kg	136	kg	
Enclosure class	41	IP	41	IP	
Duct connection	250	mm	250	mm	
Max. flow	247	l/s	247	l/s	
Max. pressure	768	Ра	768	Ра	
Voltage range	220-240	V	220-240	V	




# energy efficient ventilation

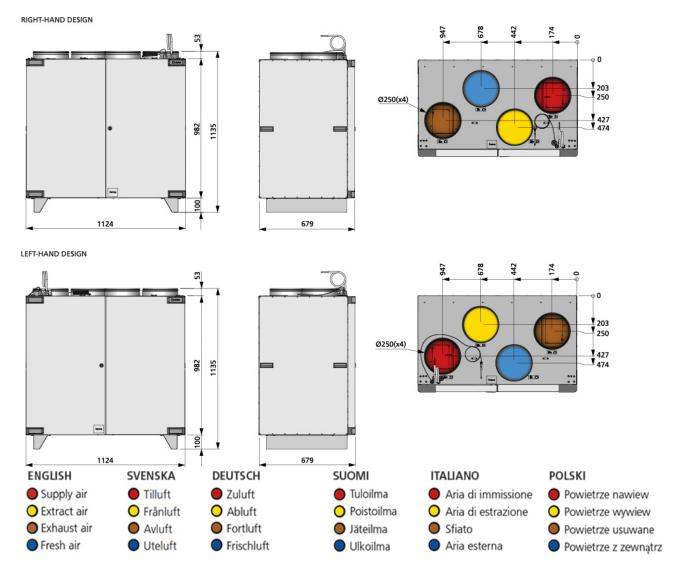
www.ostberg.com

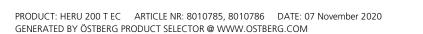
ECODESIGN

Parameter	Value	Unit
(a) Manufacturer	Östberg	-
(b) Model code	HERU 200 T EC	-
(c) SEC value	-42.8	kWh/m <sup>2</sup>
SEC class	A+	-
(d) Declared type	RVU / BVU	-
(e) Type of drive	Variable speed drive	-
(f) Type of heat recovery	Regenerative	-
(g) Thermal efficiency	85.9	%
(h) Max. flow rate (@100Pa)	805	m³/h
(i) Power at max. flow rate	303	W
(j) Sound power level	40	dB LwA
(k) Reference flow rate	0.157	m³/s
(I) Reference pressure difference	50	Ра
(m) SPI	0.25	W/(m³/h)
(n) Type of control/ctrl factor	Local demand control/0.65	-
(o) External (and internal) leakage rate	1.14 (4.37)	%
(p) Mixing rate	N/A	-
(q) Visual filter warning	In remote control	-
(r) Instruction supply/exhaust grilles	See manual	-
(s) Disassembly instructions	fsp.ostberg.com	-
(t) Airflow sensitivity	N/A	-
(u) Air tightness	N/A	m/s
(v) AEC	131	kWh
(w) AHS average	4635	kWh
AHS warmer	2096	kWh
AHS colder	9067	kWh



## DIMENSIONS







ACCESSORIES

IQC Touch display

Room sensor

**Electrical accessories** 

Filter Kit HERU

# Novibra Mat 200/300 T NextGen



Active dock holder

IQC

Duct sensor

Freeze protection sensor

Firmware HERU IQC Extension cable,

e sensor

antenna IQC

Humidity/temperatur Carbon dioxide sensor CO2

HERU IQ App

Damper motor

Heater Kit Water,









# energy efficient ventilation

www.ostberg.com



Silencer LDC 250

